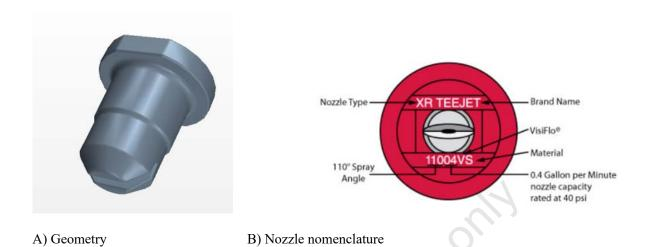
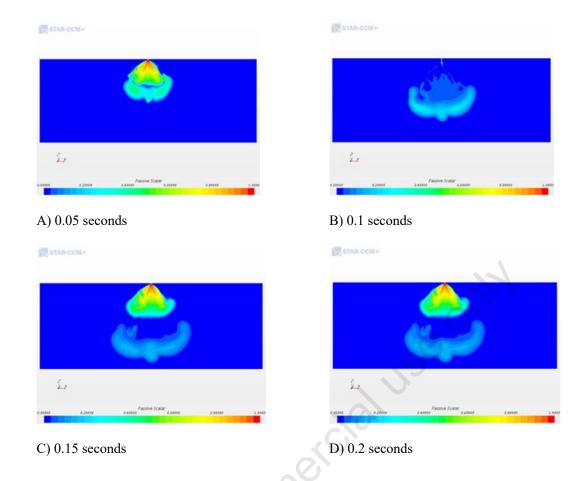
Appendix Figures



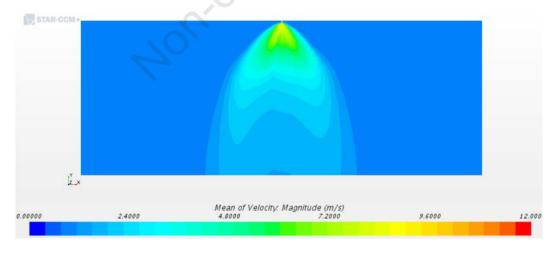
Appendix Figure 1. A-B) Nozzle information.



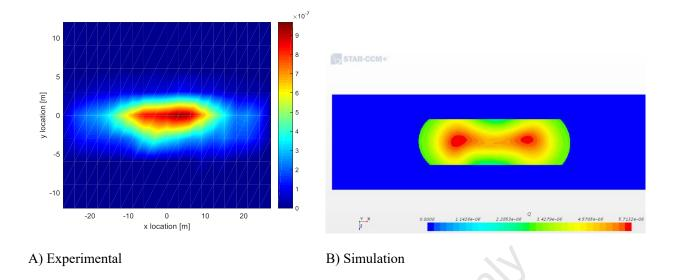
Appendix Figure 2. Experimental testbed for sprayer nozzles.



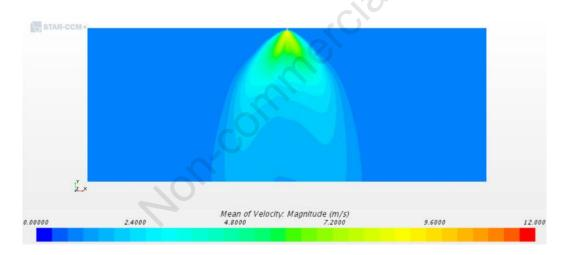
Appendix Figure 3. A-D) Pulsed simulation passive scalar.



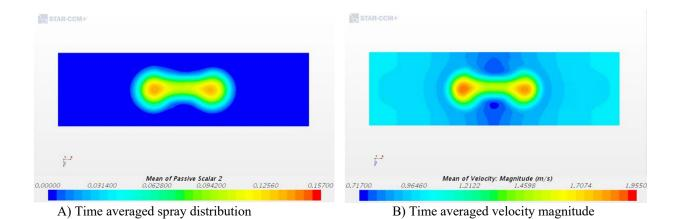
Appendix Figure 4. Time averaged spray plume.




Appendix Figure 5. A-B) Flowrate on plane 20 in. Below the nozzle [m³/s].



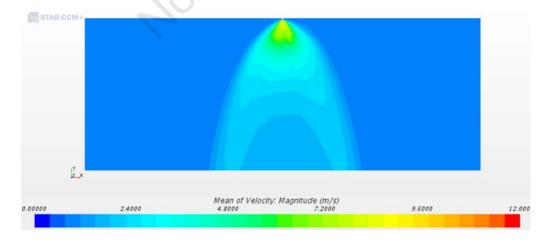
Appendix Figure 6. Time averaged spray plume at a frequency of 10 Hz.



Appendix Figure 7. Results at 20 Hz.



Appendix Figure 8. Time averaged spray plume at 20 Hz.



Appendix Figure 9. Time averaged spray plume at a frequency of 30 Hz.